INSOMNIA IS A RISK FACTOR FOR:

MORE SEVERE PSYCHIATRIC SYMPTOMS 1

COGNITIVE DYSFUNCTION 2

METABOLIC DISTURBANCES 3

IMPAIRED QUALITY OF LIFE 4

SUICIDALITY IN PATIENTS 5 WITH SCHIZOPHRENIA

HIGH BLOOD PRESSURE 6

CARDIOVASCULAR DISEASE 7

TYPE 2 DIABETES 8

- **1.** Miller et al., 2021; Miller et al, 2023 **2.** Zhu et al., 2022

- 3. Freeman et al., 2019; Miller et al., 2022 4. Batalla-Martin et al., 2020; Xiang et al., 2009

- **7.** Sofi et al., 2012; Bang et al., 2019 ; Khan et a<mark>l., 202</mark>2
- 8. Anothaisintawee et al., 2015



4 MAIN REASONS TO CHOOSE PLANCE ALM



Official and validated analytical methods



DNA certified plant material to prevent the adulteration with hepatotoxic germander (Teucrium species)



Preclinical and clinical studies



SUSTAINABILITY

An entirely made in Italy supply chain, from the field to the final extract



EPO S.R.L.

Via Stadera 19, 20141 Milan (Italy) Phone: +39 02 895571 Fax: +39 02 89557490 E-mail: epo@eposrl.com



Scutellaria lateriflora L. Dry extract 10% baicalin

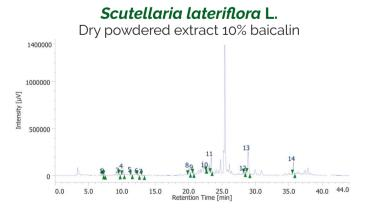
Insomnia is a widespread sleep disorder: one-third of adults suffer from it, 10%-15% report daytime symptoms associated with insomnia, and 6%-10% are diagnosed with insomnia disorder. Women are more affected, with a gender ratio of approximately 1.4:1. Chronic insomnia may seriously impair the quality of life and it is also a risk factor for more severe conditions.



Scutellaria lateriflora L. (Blue skullcap) is a perennial herb native to North America with a long traditional use to relieve anxiety and improve mood. Recent studies suggest neuroprotective and anxiolytic effects.

It is a rich source of constituents with known biological activity:

- Flavonoids (baicalin, baicalein, wogonoside, wogonin)
- Diterpenoids (scutelaterin A, B, and C)
- Phenylpropanoids (caffeic acid, cinnamic acid, coumaric acid, ferulic acid)
- Essential oils (terpenoids)
- Amino acids and melatonin

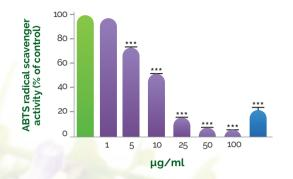


HPLC-DAD chromatogram of the phenolic compounds contained in BlueCALM® (Scutellaria lateriflora L.) Dry extract. 1. Gallic acid 1; 2. Gallic acid 2; 3. Catechin; 4. Chlorogenic acid; 5. Epicatechin; 6. Caffeic acid; 7. Siringic acid; 8. Coumaric acid;

9. Ferulic acid; 10. Rutin; 11. Benzoic acid; 12. Cinnamic acid; 13. Naringenin; 14. Baicalein

IN VITRO STUDIES

Blue ALM has strong antioxidant activity showing a significant dose-dependent radical scavenger activity in different experimental models.

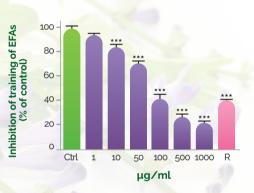


LEGENDA

- CtrlBlueCALM®Trolox 10 µg/ml
- Scavenger activity of BlueCALM® towards the ABTS radical.
 Each value represents the mean of ± EMS (n=6).
 ""p<0.001 indicates a statistically significant reduction in ABTS radical levels compared to the control (Ctrl).

Blue ALM has shown anti-glycation activity

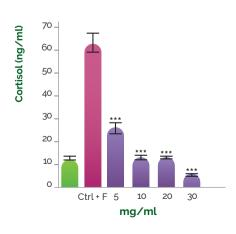
It inhibits the formation of AGEs (Advanced glycation end products), some harmful substances deriving from the combination of proteins and fats with sugars, that are involved in many chronic degenerative diseases, including Alzheimer's, and in aging. These results may support the plant's neuroprotective effects, already reported by available scientific data.



LEGENDA

- BlueCALM®
 Rutin 50 µg/ml
- Inhibition of the formation of AGEs induced by BlueCALM®. Each value represents the mean of ± EMS (n-6).
 ""p<0.001 indicates a statistically significant reduction in AGEs levels compared to the control (Ctrl).

$extit{ extit{Blue}}igl(ext{ALM}^{\circ} ext{ significantly inhibits the cortisol release}^{\dagger}$



LEGENDA

CtrlCtrl + FF + BlueCALM®

Concentration of cortisol (ng/mL) released from H295R cells in the basal state (Ctrl) following the treatment with forskolin (Ctrl+F), and following the treatment of cells with increasing concentrations (5-30 mg/ml) of *S. lateriflora* extract. Data were expressed ad mean ± SD from 3 biological replicates. ""p<0.001

Excess cortisol release is associated with many health concerns, including psychiatric issues (i.e. anxiety, insomnia, and depression), osteoporosis, and impairment of neuroendocrine and immune systems.

BlueCALM® has been tested on a human adrenocortical carcinoma cell line, an in vitro model commonly used to investigate the mechanism of action of molecules with anti-anxiety activity.
BlueCALM® induced a significant inhibition, ranging from 58 to 91%.

CLINICAL STUDY

Blue ALM was evaluated in a monocentric, randomized cross over, double blind, placebo controlled, clinical study

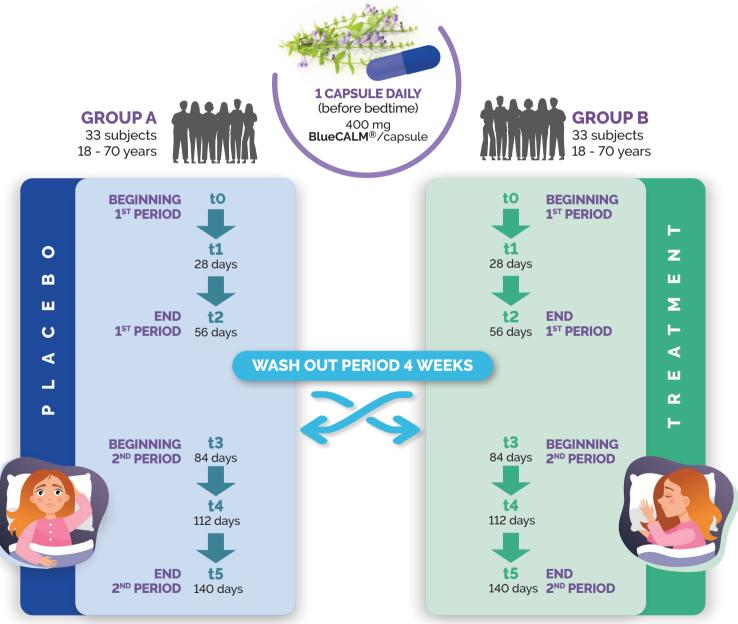
Primary endpoint: evaluation of the effectiveness of BlueCALM in maintaining a proper sleep-wake balance (sleep quality).

Secondary endpoints: sleep efficacy (in terms of time to fall asleep, hours of sleep and efficiency of sleep), and **pain or discomfort** related to sleep.

EVALUATION METHODS

Compilation of questionnaires:

PSQI (sleep quality), SLEEP DIARY (sleep efficacy), VAS (pain or discomfort).



RESULTS: all endpoints showed a statistically significant improvement after treatment with **BlueCALM®**; none of the participants reported adverse effects from the food supplement. In all treated subjects the hours of sleep exceeded 6 hours, the minimum treshold not to develop the risk of high blood pressure, cardiovascular and metabolic disturbances, diabetes and obesity.

'Di Minno, A.; Morone, M.V.; Buccato, D.G.; De Lellis, L.F.; Ullah, H.; Piccinocchi, R.; Cordara, M.; Larsen, D.S.; Di Guglielmo, A.; Baldi, A.; et al. Efficacy and Tolerability of a Chemically Characterized Scutellaria lateriflora L. Extract-Based Food Supplement for Sleep Management: A Single-Center, Controlled, Randomized, Crossover Double-Blind Clinical Trial. Nutrients 2025, 17, 1491. https://doi.org/10.3390/nu17091491